


COPENHAGEN CLEANTECH CLUSTER Global Cleantech Report 2012

A SNAPSHOT OF FUTURE GLOBAL MARKETS

- EXECUTIVE PRESENTATION - May, 2012

DOWNLOAD REPORT cphcleantech.com/global-cleantech-report



ouartz+co

www.quartzco.com

DENMARK Ryesgade 3A 2200 Copenhagen T: +45 33 17 00 00

SWEDEN Birger Jarlsgatan 7 111 45 Stockholm T: +46 (0)8 614 19 00 NORWAY Wergelandsveien 21 0167 Oslo T: +47 22 59 36 00

Table of contents

1) Executive Summary	
The cleantech platforms and global markets: a sector in growth	
• The cleantech sector will continue to grow towards 2015 with green buildings, smart grid and offshore wind as the fastest-growing platforms	р. З
The "centre of gravity" for cleantech growth is moving East and West	р. 4
The megacities are the main growth engines as ECO-city ambitions and principles seem to be "the new normal"	р. 5
• The world's urbanisation rate will continue to be rapid, and large investments will be made in developing megacities and suburb areas	р. 6
• The six megacity cleantech clusters – including the four American Hotspots and the two Great Turks – will account for the majority of the cleantech growth	р. 7

The global cleantech challenge: a complex value system

• To unleash the full global potential, the cleantech sector must cross the cost of energy chasm and accelerate the industrialisation	р. 9
• Complex value-creation models need to be investigated and developed in order to meet the demand for competitive integrated solutions with local content	р. 10
• The traditional Go-to-Market approaches will not be suitable when addressing this new market as demand is moving towards complex value systems	p. 11
• Large Public-Private Partnerships (PPP) will be a cornerstone to overcome shortage in capital and competences in the "greening" of megacities	p. 12
The global majors will presumably lead the industrialisation and set the standards for future partnering regimes	р. 13
The cleantech sector in a Danish context: an opportunity or a threat?	
 Today, Danish companies are well-positioned to capture value in the attractive parts of the cleantech sector 	p. 15

- Neglecting the change agenda can be lethal to both small and big companies in the Danish cleantech sector
 p. 16
- In the near future, new and more decisive intervention strategies must be developed to win the battle of the cleantech sector

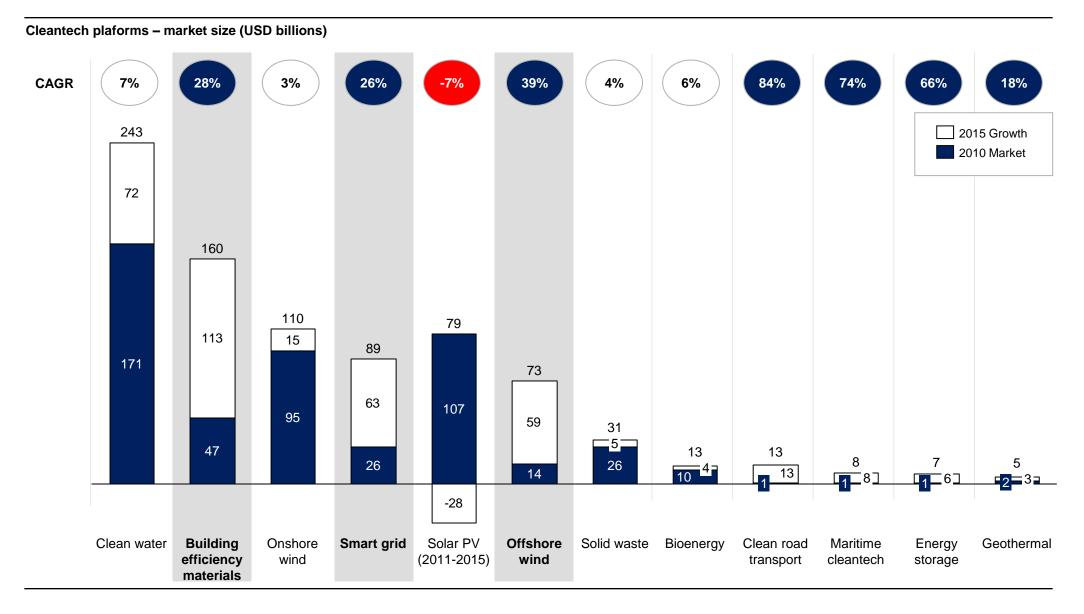
2) Appendix

p. 18

p. 17

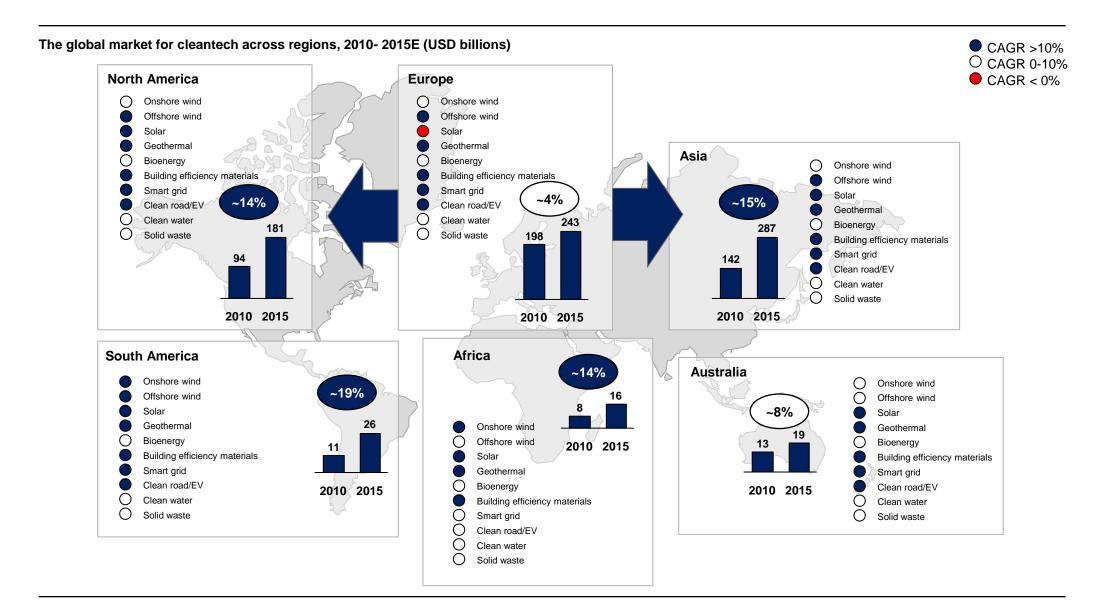
THE CLEANTECH PLATFORMS AND GLOBAL MARKETS

The cleantech sector will continue to grow towards 2015 with green buildings, smart grid and offshore wind as the fastest-growing platforms



Note: Markets include all major CAPEX but not operations or commodities. Total may vary due to roundings 4 Sources: MEC Intelligence; Quartz+Co analysis

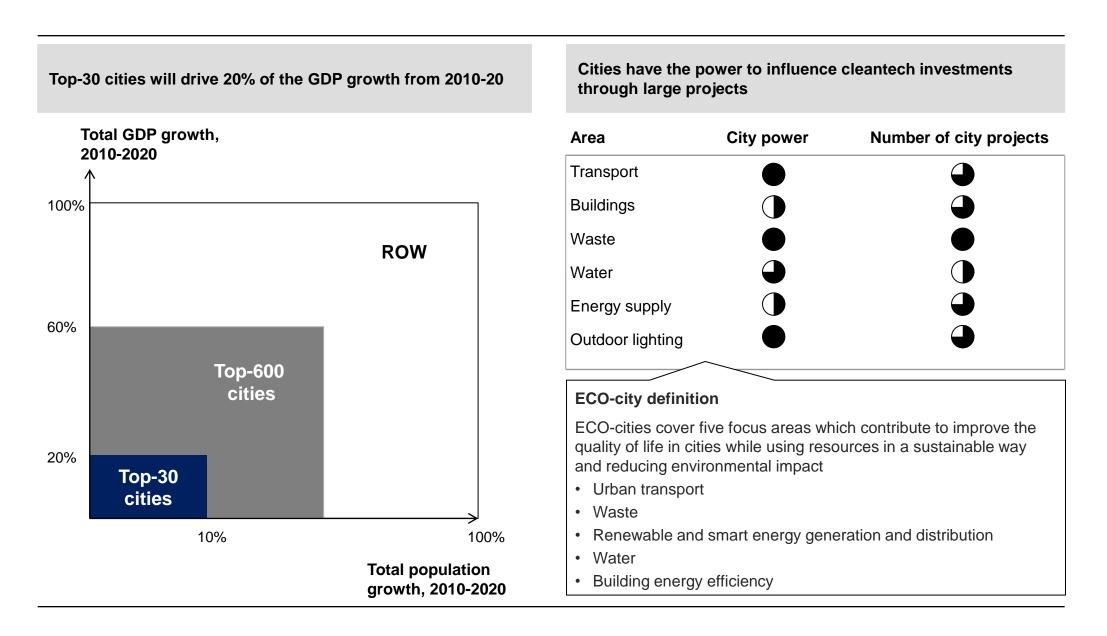
The CLEANTECH PLATFORMS AND GLOBAL MARKETS The "centre of gravity" for cleantech growth is moving East and West



Note: "centre of gravity" is used as a metaphorical term in this context 5 Source: MEC Intelligence analysis; Quartz+Co analysis

THE CLEANTECH PLATFORMS AND GLOBAL MARKETS

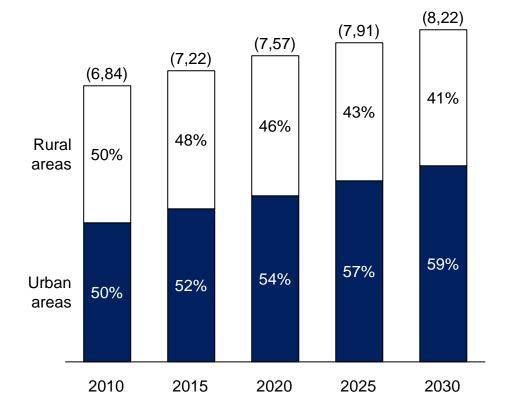
The megacities are the main growth engines as ECO-city ambitions and principles seem to be "the new normal"



THE CLEANTECH PLATFORMS AND GLOBAL MARKETS

The world's urbanisation rate will continue to be rapid, and large investments will be made in developing megacities and suburb areas

Share of the world's population living in urban areas Per cent (billion people)



Example of Chinese investments in megacity developments

China to create largest mega city in the world with 42 million people China is planning to create the world's biggest mega city by merging nine cities to create a metropolis twice the size of Wales with a population of 42 million 20 Area of cities now miles Area once merged Huizhou Guangzhou 3.9m 11.7m Donggua Zhaoqing 6.4m Foshan 3.9m 5.4m 3.8m Zhongshan Shenzher 8.9m 2.4m Pearl Delta Zhuha SOUTH 1.5m CHINA SEA

China is planning to invest DKK 1.800 billion across 160 infrastructure projects over the next couple of years to merge nine cities in South China, creating a city with 42 million inhabitants*

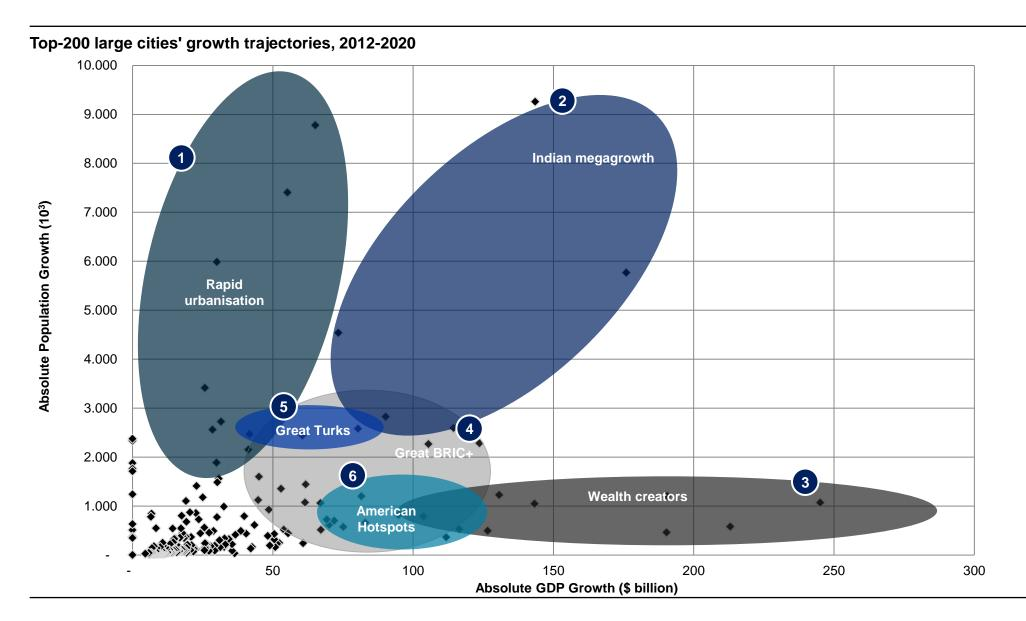
Total investment in urban infrastructure in China over the next five years is expected to hit GBP 685 billion, with an additional GBP 300 billion spend on high-speed rail and GBP 70 billion on urban transport

British Chamber of Commerce

7 ^{*}The Telegraph, 24 Jan 2011, by Malcolm Moore in Shanghai and Peter Foster in Beijing Source: World Economic Forum; The Economist; British Chamber of Commerce

THE CLEANTECH PLATFORMS and GLOBAL MARKETS

The six megacity cleantech clusters – including the four American Hotspots and the two Great Turks – will account for the majority of the cleantech growth



Note: The majority of these cities have set Eco city targets for e.g. emissions and have Eco city projects under way 8 | Source: MEC Intelligence analysis; Quartz+Co analysis

Table of contents

1) Executive summary

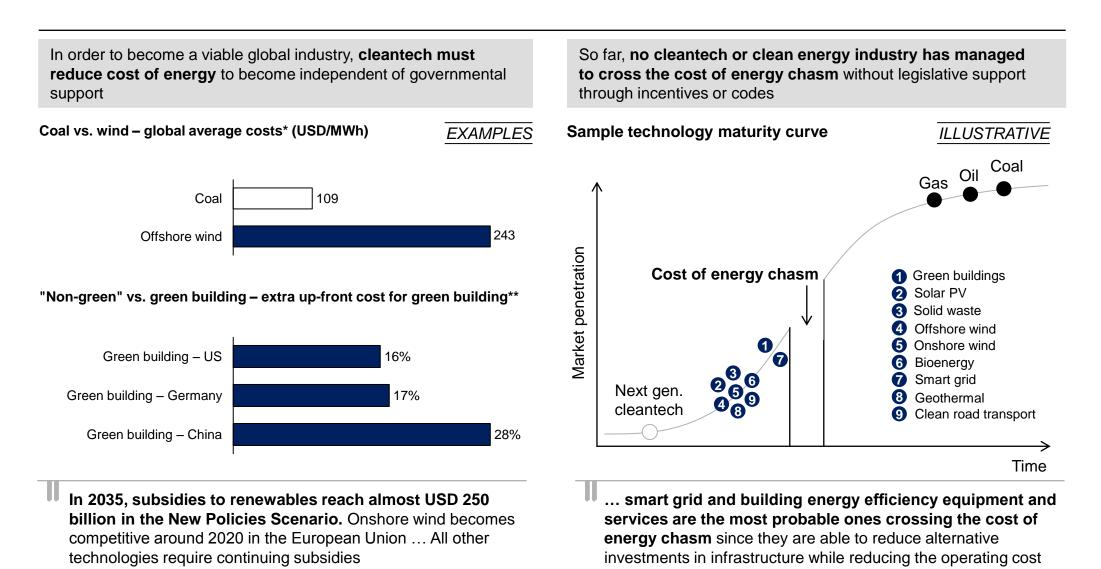
The cleantech platforms and global markets: a sector in growth

• The cleantech sector will continue to grow towards 2015 with green buildings, smart grid and offshore wind as the fastest-growing platforms	р. 3
The "centre of gravity" for cleantech growth is moving East and West	p. 4
The megacities are the main growth engines as ECO-city ambitions and principles seem to be "the new normal"	р. 5
• The world's urbanisation rate will continue to be rapid, and large investments will be made in developing megacities and suburb areas	р. 6
• The six megacity cleantech clusters - including the four American Hotspots and the two Great Turks - will account for the majority of the cleantech	growth p. 7

The global cleantech challenge: a complex value system p. 9 • To unleash the full global potential, the cleantech sector must cross the cost of energy chasm and accelerate the industrialisation p. 9 • Complex value-creation models need to be investigated and developed in order to meet the demand for competitive integrated solutions with local content p. 10 • The traditional Go-to-Market approaches will not be suitable when addressing this new market as demand is moving towards complex value systems p. 11 • Large Public-Private Partnerships (PPP) will be a cornerstone to overcome shortage in capital and competences in the "greening" of megacities p. 12 • The global majors will presumably lead the industrialisation and set the standards for future partnering regimes p. 13

The cleantech sector in a Danish context: an opportunity or a threat?	
 Today, Danish companies are well-positioned to capture value in the attractive parts of the cleantech sector 	р. 15
Neglecting the change agenda can be lethal to both small and big companies in the Danish cleantech sector	р. 16
• In the near future, new and more decisive intervention strategies must be developed to win the battle of the cleantech sector	p. 17
2) Appendix	p. 18

To unleash the full global potential, the cleantech sector must cross the cost of energy chasm and accelerate the industrialisation



World Energy Outlook 2011

The Global Cleantech Report 2012

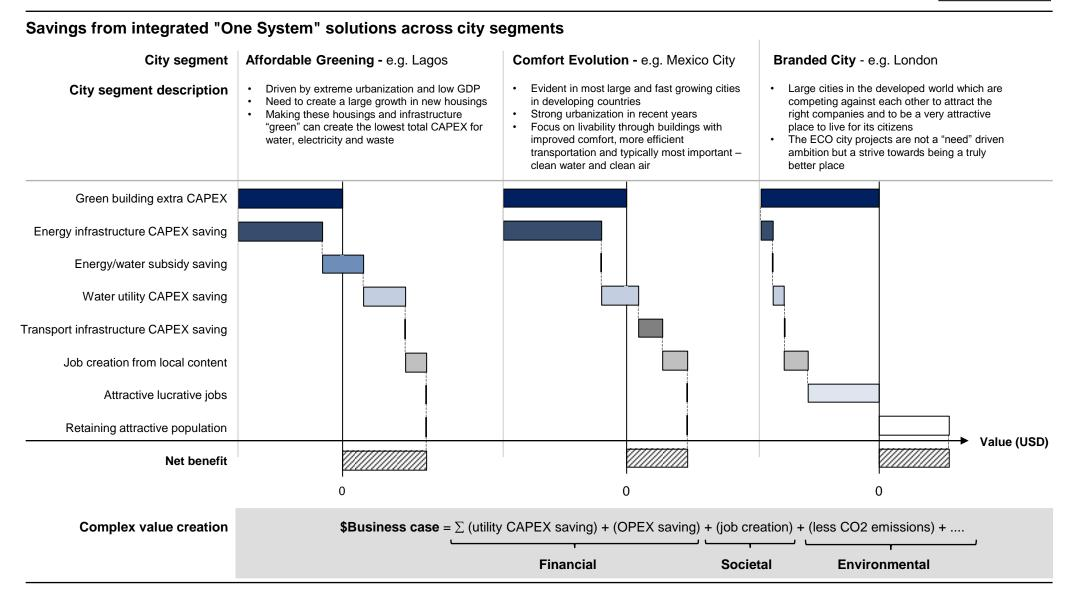
** The extra cost varies between countries due to difference in local build culture, certification programmes and green build material production

10 Source: World Energy Outlook; Reuters; World Business Council Sustainable Development – BCI Survey; Quartz+Co analysis; MEC Intelligence analysis

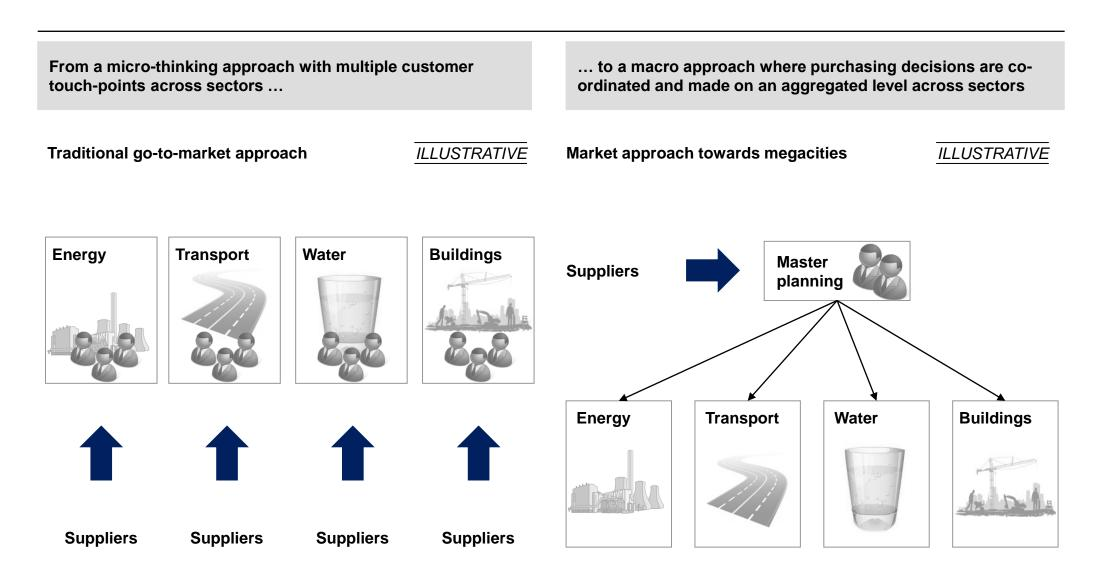
^{*} Estimated for plants entering into service in 2016. Unit is 2012 USD

Complex value-creation models need to be investigated and developed in order to meet the demand for competitive integrated solutions with local content

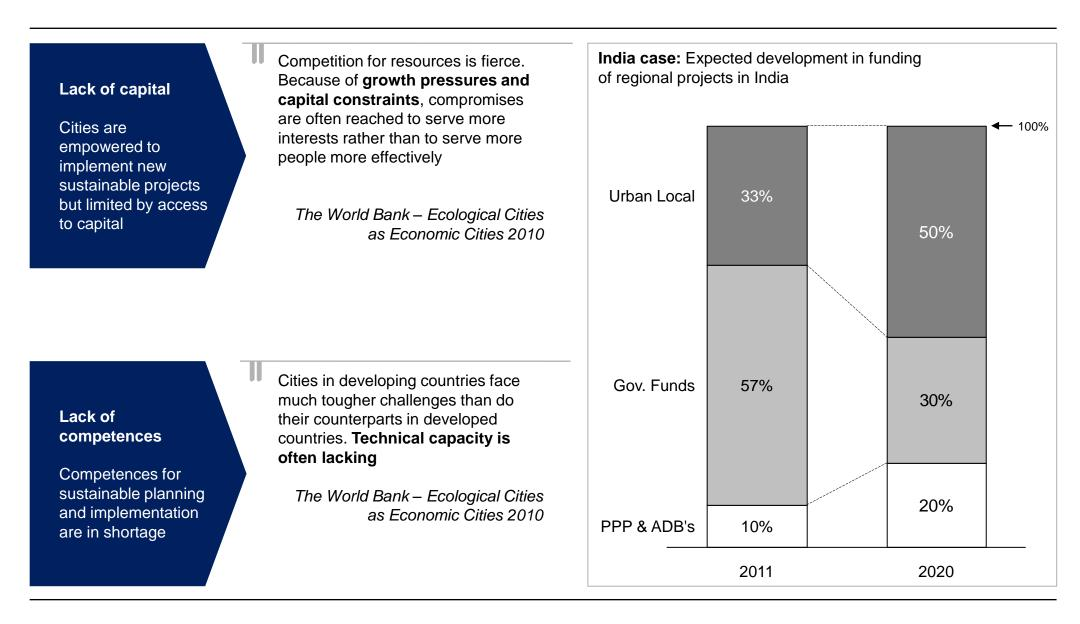
ILLUSTRATIVE



The traditional Go-to-Market approaches will not be suitable when addressing this new market as demand is moving towards complex value systems



Large Public-Private Partnerships (PPP) will be a cornerstone to overcome shortage in capital and competences in the "greening" of megacities



The global majors will presumably lead the industrialisation and set the standards for future partnering regimes

Key Public-Private Partnerships (PPP) success cases

VEOLIA WATER	TOSHIBA Leading Innovation >>>	Keppel Corporation	SIEMENS
Case 1: Veolia and Suez	Case 2: Toshiba	Case 3: Keppel Corp	Case 4: Siemens
Global leaders in water, French Veolia Environnement (Vivendi) and Suez Environnement have partnered on PPP water projects and have pioneered the PPP model, injecting finance into the system and driving market growth and consolidation. In a PPP, ownership of assets remains public and only certain functions are delegated to a private company for a specific period.	The Japanese major global player Toshiba is driving some part of the Delhi Mumbai Corridor through large scale PPP projects funded by Japan Inc. Consortium of Japanese companies (Toshiba-Tokyo Gas-NEC) have signed a MoU* on a priority ECO-city project.	Tianjin Eco-city is sponsored by Keppel Corp from Singapore. The Keppel Group was entrusted to lead the Singapore private sector consortium for a bilateral co-operation project and works in close tandem with a Chinese consortium partner to guide the 50-50 joint venture – Sino-Singapore Tianjin Eco- City Investment and Development Co., Ltd. (SSTEC) – in its role as master developer of the Tianjin Eco-city.	Siemens' new Infrastructure & Cities Sector will manage the company's global business with cities and infrastructures. The new Sector, with around 87.000 employees, will contain the Mobility and Building Technology Divisions from the Industry Sector, as well as the Power Distribution Division and Smart Grid business from the Energy Sector.

Table of contents

1) Executive summary

The cleantech platforms and global markets: a sector in growth

• The cleantech sector will continue to grow towards 2015 with green buildings, smart grid and offshore wind as the fastest-growing platforms	р. З
The "centre of gravity" for cleantech growth is moving East and West	р. 4
 The megacities are the main growth engines as ECO-city ambitions and principles seem to be "the new normal" 	р. 5
• The world's urbanisation rate will continue to be rapid, and large investments will be made in developing megacities and suburb areas	р. 6
• The six megacity cleantech clusters – including the four American Hotspots and the two Great Turks – will account for the majority of the cleantech	growth p. 7

The global cleantech challenge: a complex value system

• To unleash the full global potential, the cleantech sector must cross the cost of energy chasm and accelerate the industrialisation	р. 9
• Complex value-creation models need to be investigated and developed in order to meet the demand for competitive integrated solutions with local content	p. 10
• The traditional Go-to-Market approaches will not be suitable when addressing this new market as demand is moving towards complex value systems	p. 11
• Large Public-Private Partnerships (PPP) will be a cornerstone to overcome shortage in capital and competences in the "greening" of megacities	p. 12
The global majors will presumably lead the industrialisation and set the standards for future partnering regimes	р. 13
 The cleantech sector in a Danish context: an opportunity or a threat? Today, Danish companies are well-positioned to capture value in the attractive parts of the cleantech sector Neglecting the change agenda can be lethal to both small and big companies in the Danish cleantech sector In the near future, new and more decisive intervention strategies must be developed to win the battle of the cleantech sector 	р. 15 р. 16 р. 17
2) Appendix	p. 18

THE CLEANTECH SECTOR IN A DANISH CONTEXT

Today, Danish companies are well-positioned to capture value in the attractive parts of the cleantech sector

Cleantech industry	Competence level in DK	Global market size 2015	Sample companies	Global ranking within market*
Clean water	\bigcirc	\bigcirc	 Grundfos Novozymes 7T 	1. Top 50 2. Top 100 3. Top 50
Green buildings	\bigcirc	\bigcirc	 Rockwool VKR Grundfos Danfoss Kamstrup 	1. Top 5 2. Top 10 3. Top 10 4. Top 10 5. Top 50
Onshore wind	\bigcirc	\bigcirc	 Vestas Siemens AH industries Hydratech 	1. Top 10 2. Top 10 3. Top 10 4. Top 10
Smart grid	$\bigcirc \bigcirc \bigcirc \bigcirc$	$\bigcirc \bigcirc $	 DONG Energy EnergiNet 	1. Top 50 2. Top 50
Solar		$\bigcirc \bigcirc \bigcirc \bigcirc$	1. Danfoss Power Electronics	1. Тор 50
Offshore wind	\bigcirc	\bigcirc	 Vestas/Siemens DONG Energy A2Sea NKT Bladt 	1. Top 5 2. Top 5 3. Top 5 4. Top 10 5. Top 10
Solid waste	$\bigcirc \bigcirc \bigcirc \bigcirc$	$\bigcirc \bigcirc$	 DONG Energy Kommune Kemi Hårslev Industries 	1. Top 50 2. Top 50 3. Top 10
Bioenergy	\bigcirc	$\bigcirc \bigcirc \bigcirc \bigcirc$	 Babcock Novozymes DONG Energy 	1. Top 10 2. Top 10 3. Top 50
Clean road transport	\bigcirc	\bigcirc	 Better Place Danfoss 	1. Top 10 2. Top 20
Maritime cleantech	$\bigcirc \bigcirc $	\bigcirc	 Desmi Alfa Laval Aalborg AP Møller Maersk 	1. Top 10 2. Top 5 3. Top 5

* Indicative global rating in niche market, e.g. Rockwool in the insulation market or Grundfos in the water utility equipment market based on MEC Intelligence analysis 16 Source: MEC Intelligence analysis; Quartz+Co analysis

THE CLEANTECH SECTOR IN A DANISH CONTEXT

Neglecting the change agenda can be lethal to both small and big companies in the Danish cleantech sector

Strategic focus	area	From	to
ategy	Markets	BRIC market, Europe and North America	Mega- and large cities focus on global scale
Business strategy	Business models	Risk diversification and avoidance	Risk sharing/Risk management
Busi	Business cases	Stand-alone (single bottom line)	Integrated system business case (multiple bottom lines)
ue sition	Innovation	Walled garden	Open garden
Value proposition	Products	Engineering and "High end"	Scalable "mass production" developed to local needs
ket	Partners	DIY	Partner with lead turnkey providers
Go to Market	Sales and marketing	"Push"	Push/pull (key opinion leaders)
U U	Customer relations	Industrial	Institutional and industrial

THE CLEANTECH SECTOR IN A DANISH CONTEXT

In the near future, new and more decisive intervention strategies must be developed to win the battle of the cleantech sector

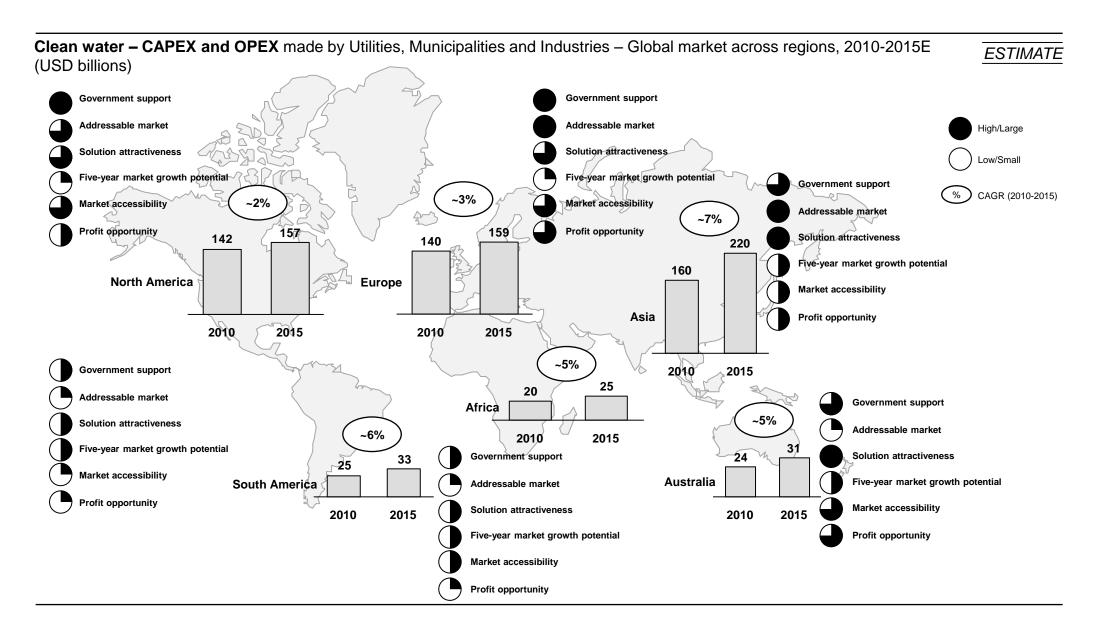
Key considerations	Key beliefs	"Recommendations"
• How, and in what order, should you address the different subsegments in the market (cities/geographies)?	Community presence and relationships are critical to pave the way for commercial success in megacities	The right place: large cities Relations must be build with stakeholder on city level globally
Value proposition • To what extent is your stand-alone offering unique and innovative in the market in terms of other solutions from competitors and substitutes?		
 Go-to-market model How can your company best succeed in the market with the new channel needs and market logic? As a stand-alone company only offering own products and services Through partnerships with other players offering more integrated solutions 	Megacities are demanding integrated solutions in which previously independent components and services are bundled	The right partners: leading solution providers Participate in PPP and Partner with leading solution/turnkey providers
 Organisation al capabilities What are the organisational requirements needed to be able to address this new channel/market? To what extent do your current governance and competences match the needs? 	Local economies and societal agendas are highest priority for megacity stakeholders	The right offering: local needs and local value creation Develop offering and new business models embracing complex value creation and multiple bottom lines at local level

Table of contents

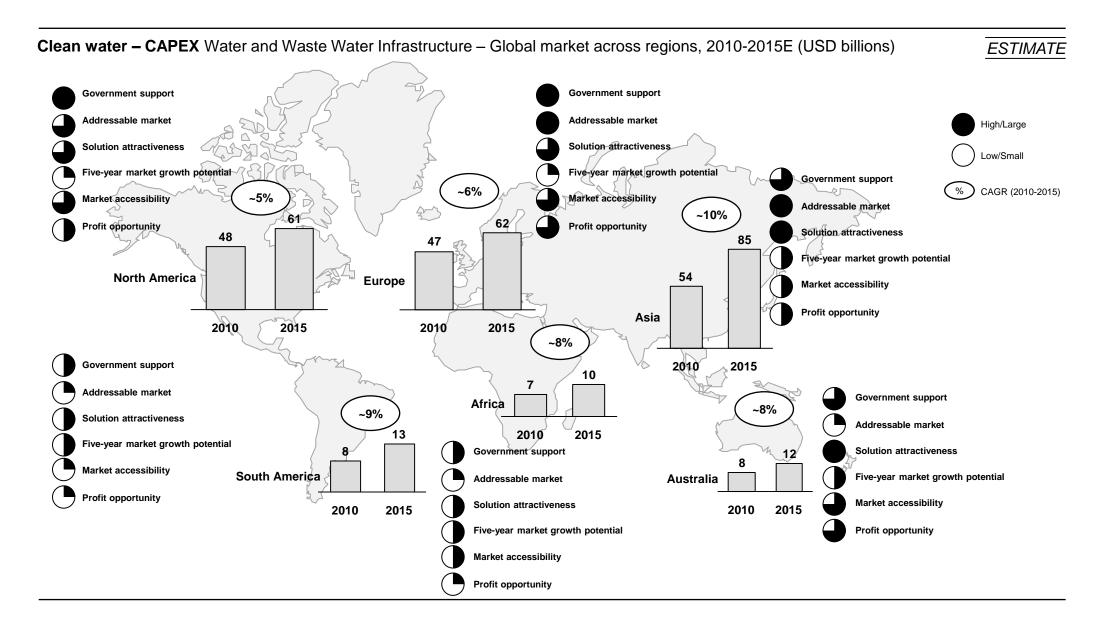
1) Executive summary

2) Appendix	
Cleantech sectors	
Clean water	р. 19 + 20
Green buildings	p. 21
Onshore wind	p. 22
Smart grid	р. 23
• Solar	р. 24
Offshore wind	р. 25
Solid waste	p. 26 + 27
Bioenergy	р. 28
Clean road transport	p. 29
Geothermal	p. 30
The Megacity Clusters	p. 31

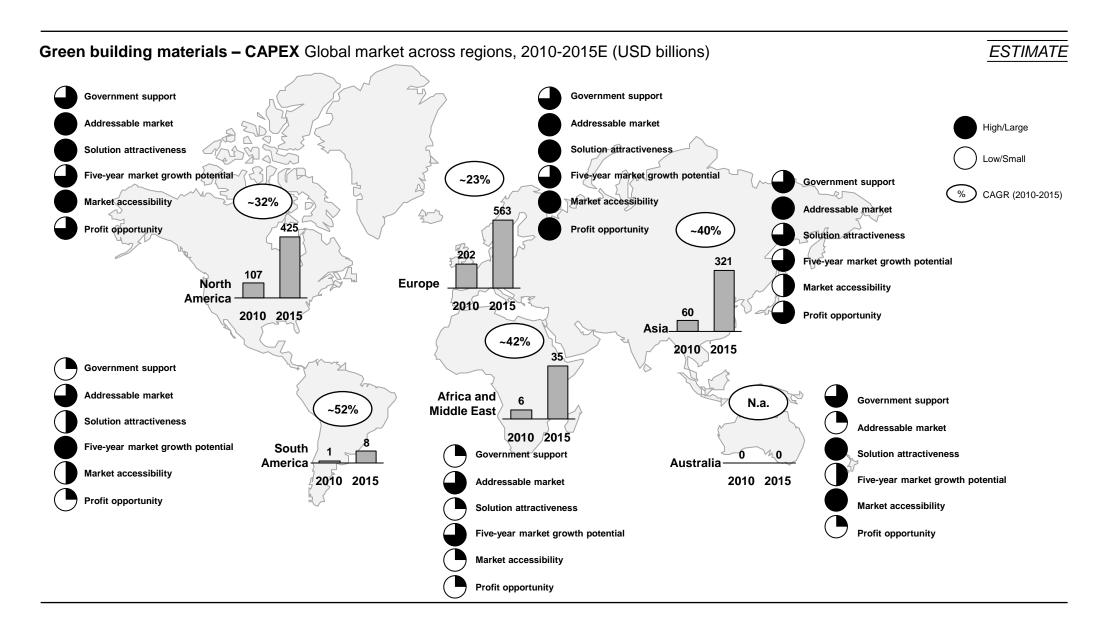
As the largest and fastest-growing market globally, Asia dominates the **water market** as key developed markets mature



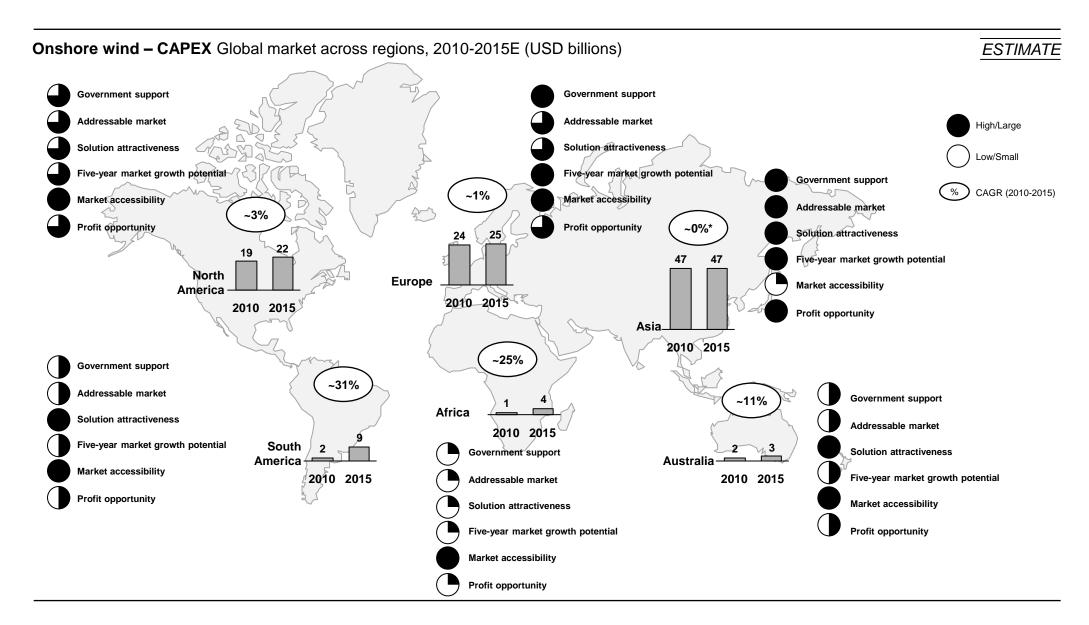
The capital expenditure in the **water sector** is expected to grow from USD ~170 billion in 2010 to USD ~245 billion in 2015 or nearly 30-35% of the total water market



Europe is projected to be the largest market for **green buildings** in 2015 followed by North America and Asia – Asia is expected to grow at almost double the rate of Europe

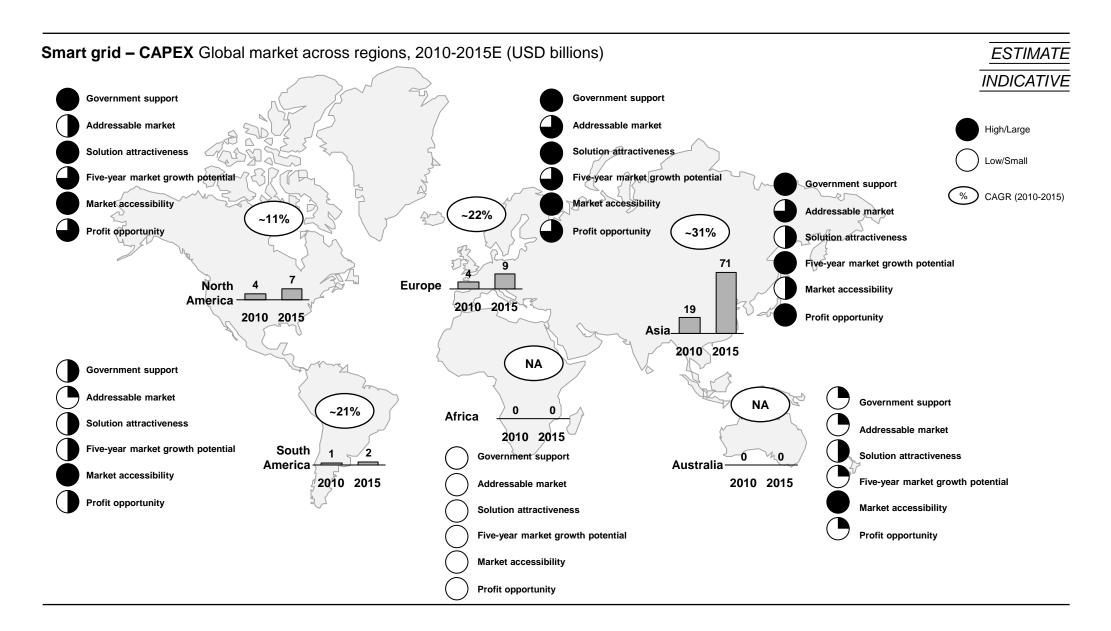


Value-wise, the key onshore wind markets are large and stagnant. Growth is coming from new regions

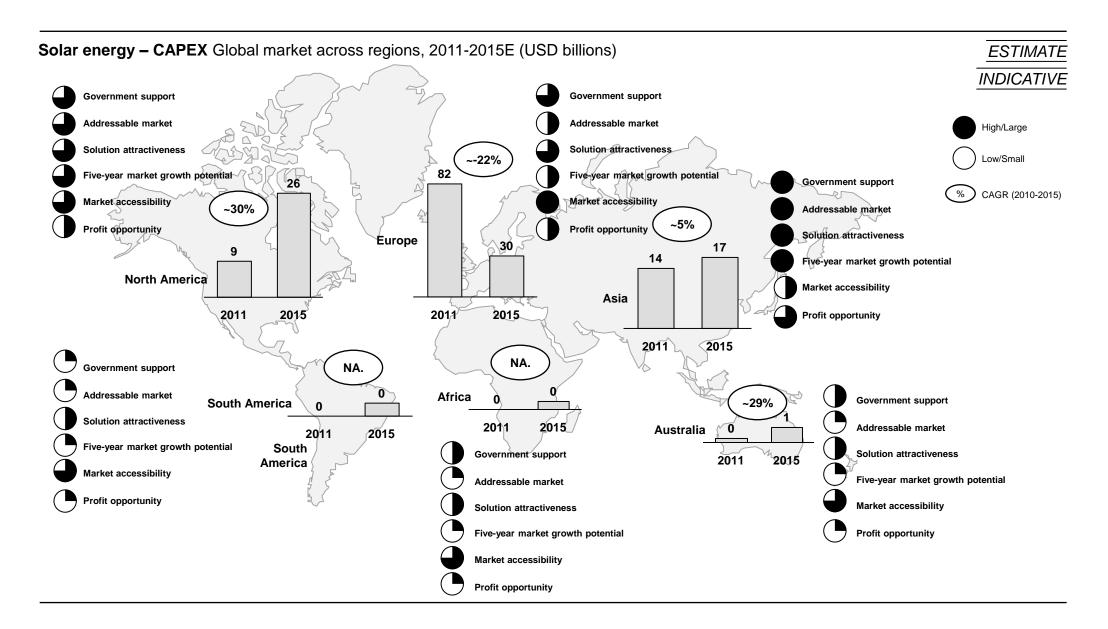


* Global price-erosion of 5% p.a., based on sample analysis of key turbine manufacturers, balancing out increase in number of GW installed p.a. in Asia 23 Source: MEC Intelligence; Quartz+Co analysis

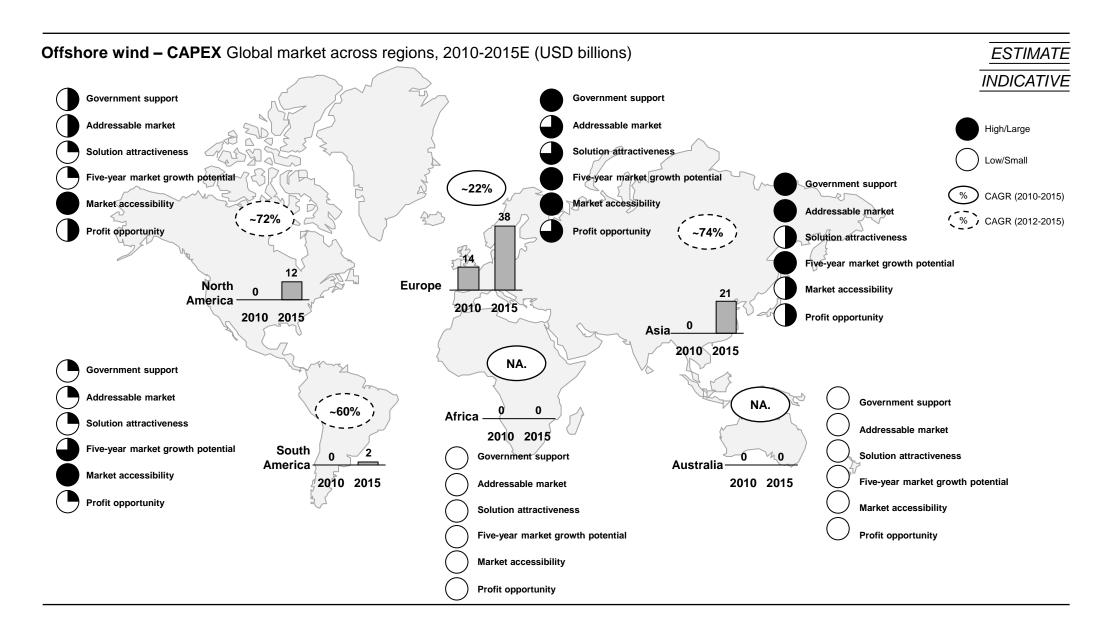
Asia (China) is expected to become the predominant **smart grid** market by 2015 growing rapidly from 2010 to 2015 and outpacing both Europe and North America



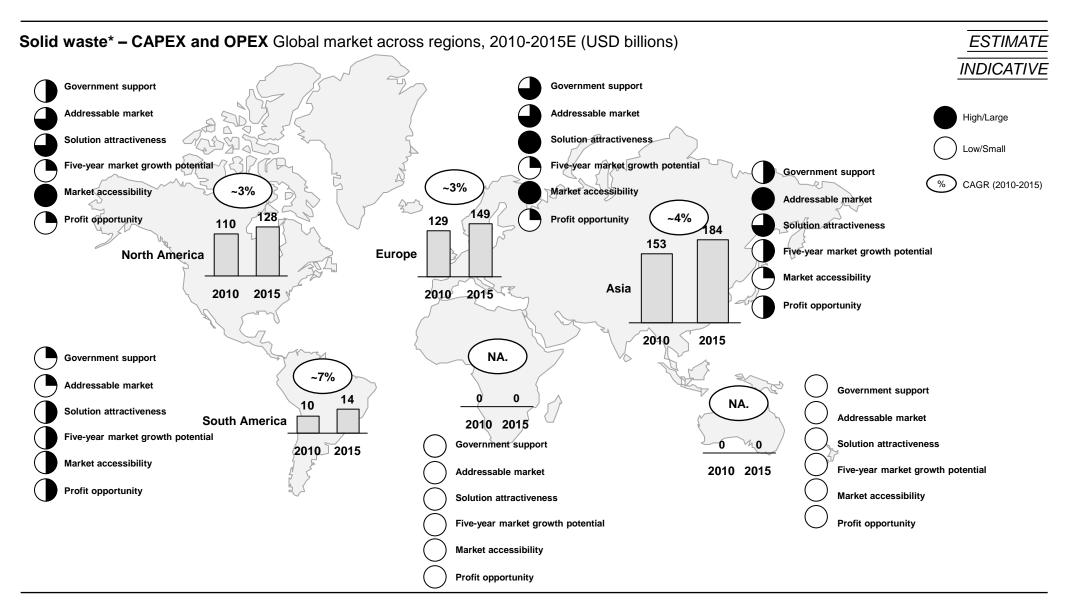
2011 was "PEAK Solar". Towards 2015 the European **solar market** will drop significantly while all other markets demonstrate strong growth led by North America



Northern Europe is projected to maintain its status as the largest **offshore wind** market in 2015 and Asia, North America and South America is projected to experience rapid growth

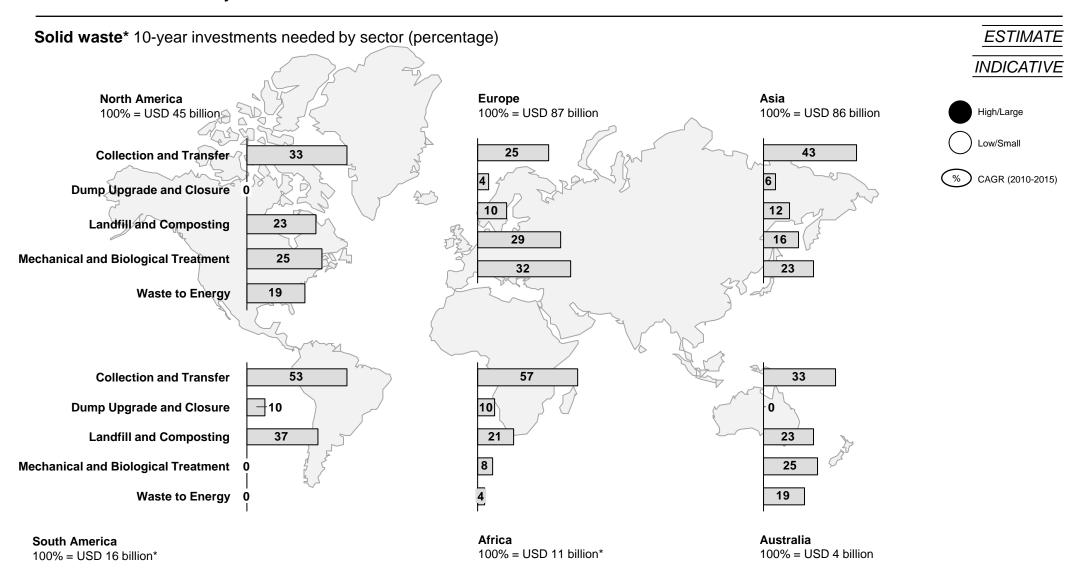


The global market for **solid waste management** is expected to grow from nearly USD 425 billion in 2005 to nearly USD 500 billion in 2020



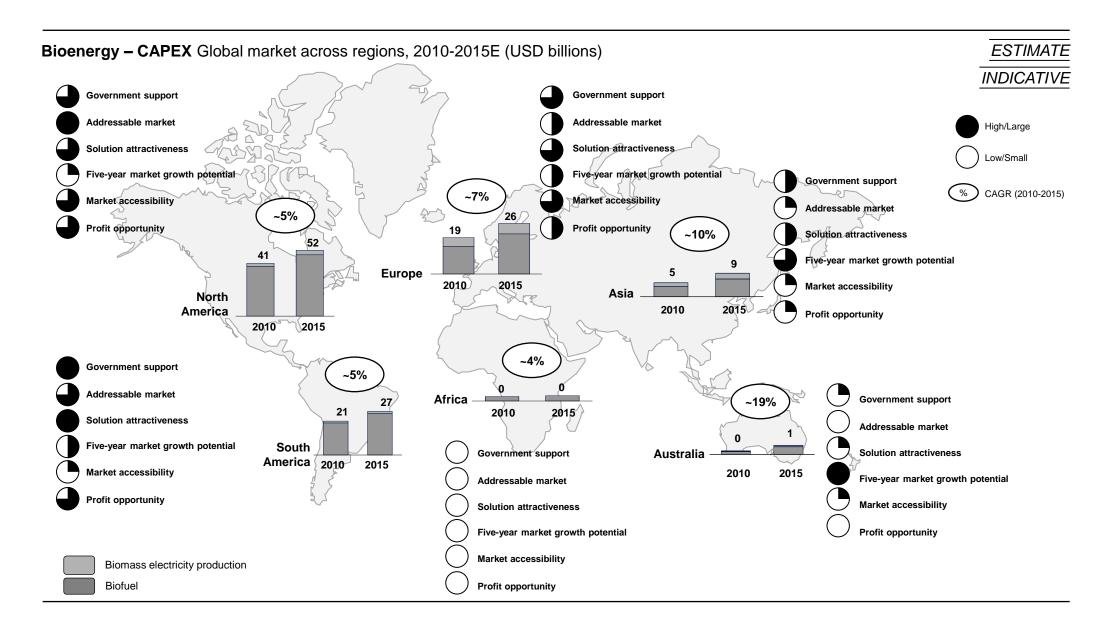
* The water market comprises expenditure on both equipment and services. The waste market for Africa is primarily comprised of investment into the collection services and hence has not been studied. The Australian market is comprised of only 2% of the global market and hence is considered too small to be considered for the study 27 Source: MEC Intelligence; Quartz+Co analysis

More than 90% of the expenditure on solid waste is in services or operations. The new investments needed in the municipal waste management sector are only a fraction of the market size amounting to nearly USD 25-35 billion annually

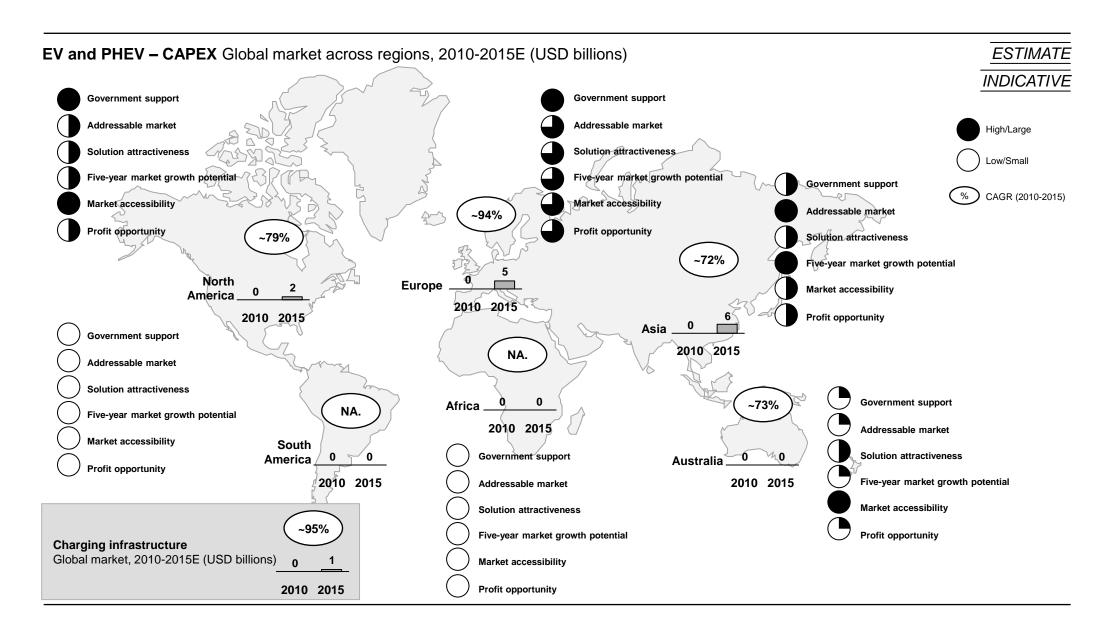


* This investment size might not be realised due to lack of policy and institutional support 28 Source: MEC Intelligence; Quartz+Co analysis

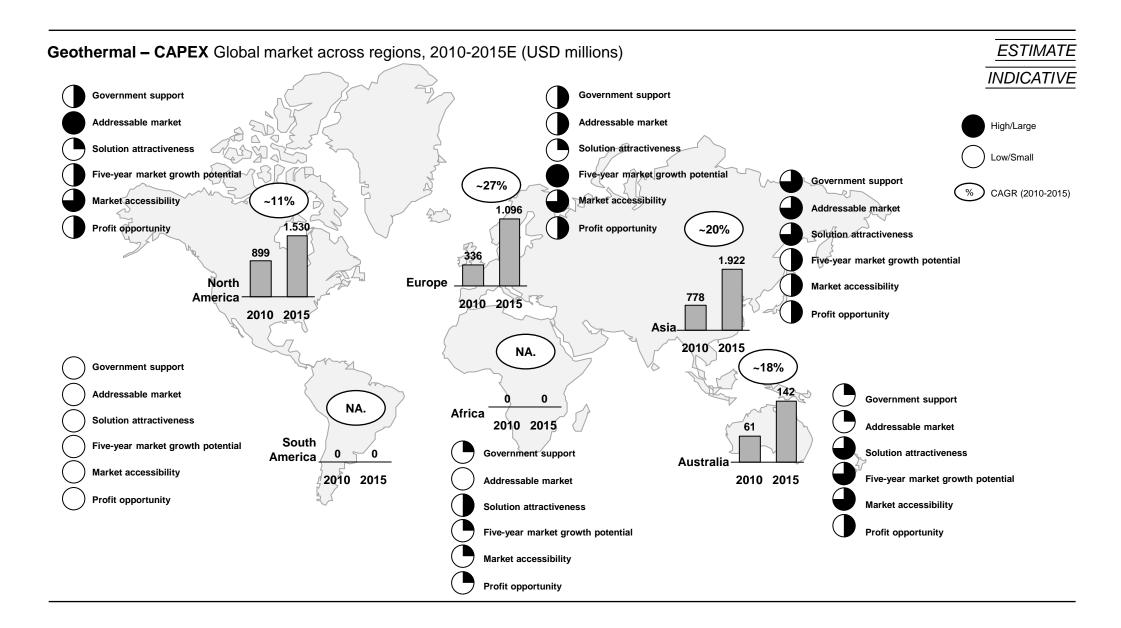
North America to be the largest **bioenergy** market in 2015 followed by South America and Europe – Australia is growing rapidly



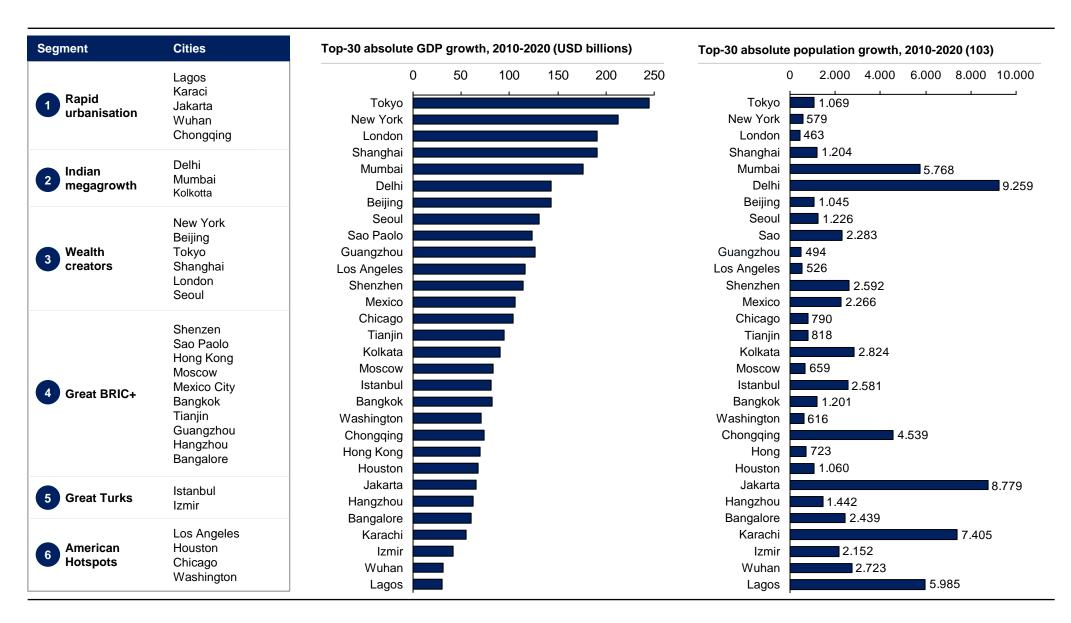
Asia and Europe are expected to become the leading **EV and PHEV** markets looking towards 2015 followed by North America



Asia is poised to become the largest geothermal market in 2015 followed by North America and Europe



The top-30 megacities can be divided into six cleantech clusters with the Great Turks growing at the same pace as Great BRIC+



Note: The majority of these cities have set Eco city targets for e.g. emissions and have Eco city projects under way 32 Source: MEC Intelligence analysis; Quartz+Co analysis